Main Building: Total Exterior Area Above Grade 1985.62 sq ft



0

5

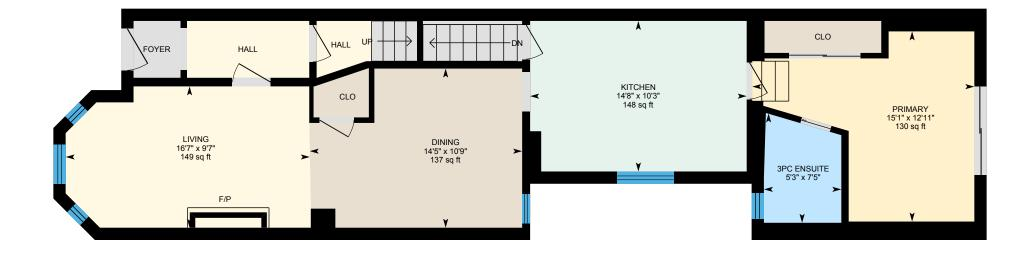
⊡iGUIDE

Main Building: Total Exterior Area Above Grade 1985.62 sq ft





Main Floor Exterior Area 894.52 sq ft Interior Area 761.63 sq ft



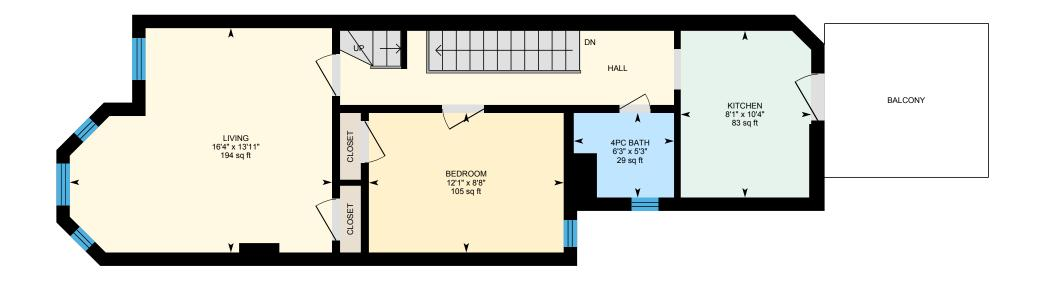


PREPARED: 2024/05/24





2nd Floor Exterior Area 650.40 sq ft Interior Area 550.73 sq ft





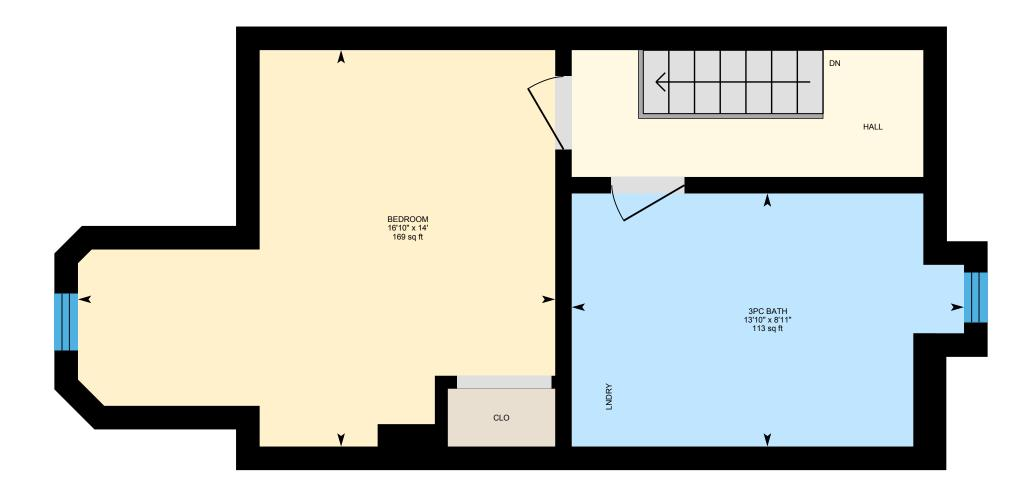
PREPARED: 2024/05/24



White regions are excluded from total floor area in iGUIDE floor plans. All room dimensions and floor areas must be considered approximate and are subject to independent verification.



**3rd Floor** Exterior Area 440.70 sq ft Interior Area 363.28 sq ft

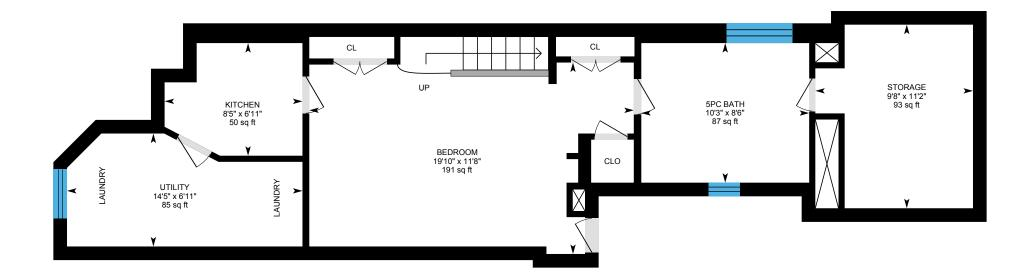




White regions are excluded from total floor area in iGUIDE floor plans. All room dimensions and floor areas must be considered approximate and are subject to independent verification.



Basement (Below Grade) Exterior Area 119.95 sq ft Excluded Area 587.33 sq ft





PREPARED: 2024/05/24



White regions are excluded from total floor area in iGUIDE floor plans. All room dimensions and floor areas must be considered approximate and are subject to independent verification.

⊡iGUIDE